# **Pension Schemes Online**Guide





# Contents

How do I log on?

What is my dashboard?

How do I view my contributions history?

How do I find out the value of my fund?

What is my contribution breakdown?

How do I view my benefit details?

What are My Downloads?

## How do I log on?

## Step 1:

- Log onto bankofirelandlife.ie. Under the "Most popular links" heading you will find a link to "Pension Schemes Online".

  This will bring you to the Login page.
- Start your registration by clicking "Start your registration by clicking here" in the Member Registration Centre.
- You will then be asked to read the 'Terms and Conditions' of the site. To continue, click on the 'I accept' button.

## Step 2:

To register for **Pension Schemes Online**, you need the following information:

- Your PSOL ID\*.
- Your Member Number\*\*.
- Your Date of Birth.
- Your email address.

We will automatically update your details and provide you with a username, which you should note as you will need it each time you login.

You will then be asked two personal questions, which we will use to confirm your identity in the future.

\*PSOL ID is available on your Annual Benefit Statement and your New Member Booklet. \*\*Member Number is available on your Annual Benefit Statement.

If you have any difficulty locating this information, please contact us at bankofirelandlife.ie

## Step 3:

Finally, you will be asked to reset your Password.

- It must be 8 characters or more long.
- It has to contain at least one number and one capital letter.
- You cannot use any blank spaces.

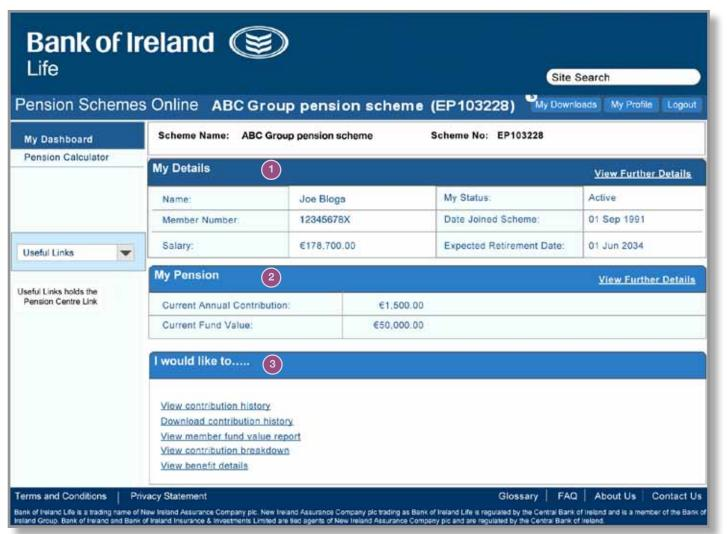
You will receive an email, confirming your registration details.

It is most important that you keep your password secure and known only to yourself. Please also take care when logging on that your password is not seen or noted by anyone else.

Pensions Schemes Online is a password-protected website from Bank of Ireland Life, where you can view up-to date information on your pension, including contributions you've made, fund values and choice of funds. It forms part of our ongoing efforts to provide you with the information you need to get the most out of your pension.

## What is My Dashboard?

Once you have logged on to **Bank of Ireland Life's** Pension Schemes Online, you will automatically be taken to the **My Dashboard page.** 



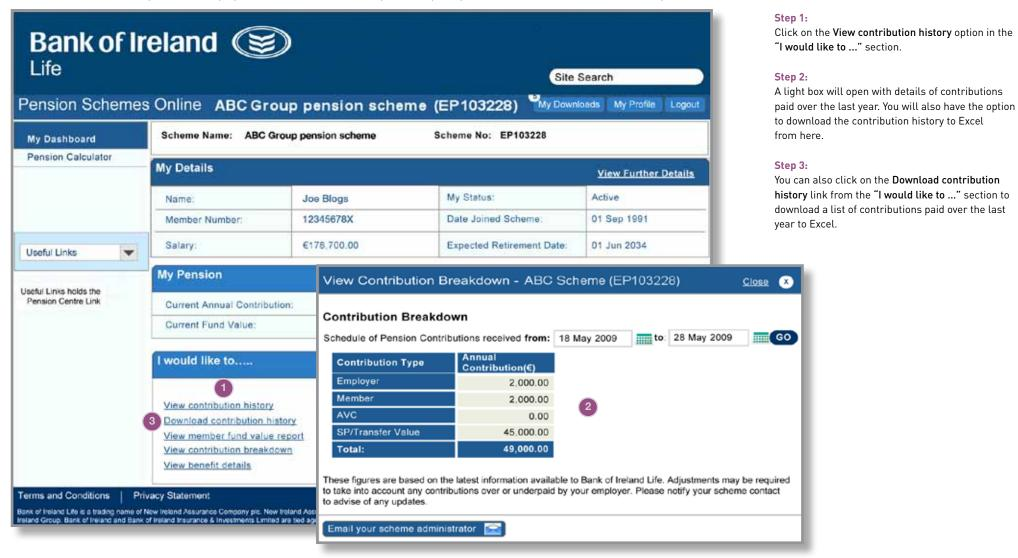
# My Dashboard contains the following sections:

- My Details this gives details of when you
  joined the scheme, expected retirement age and
  salary. Click on View Further Details for more
  information.
- My Pension This gives details of current annual contribution amount and the fund value of your policy. Click on View Further Details for more information.
- **3. The "I would like to ...." Section** this section gives you access to the following:
- View contribution history this allows you to view the contribution history for past year.
- Download contribution history you can download a report containing contribution history for the past year.
- View member fund value report a report of the funds you are invested in is available.
- View contribution breakdown this gives you the contributions paid from the start date of your policy.
- View benefit details provides details of benefits you are on cover for.

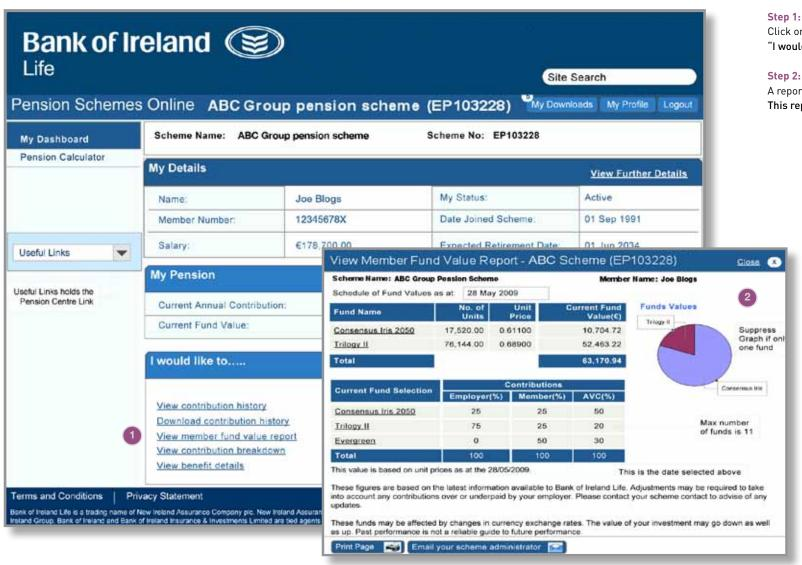
Click on any of these options to obtain the relevant information.

## How do I view my contributions history?

The Contribution History is a list of payments in relation to the pension policy and this can be run for different periods.



## How do I find out the value of my fund?

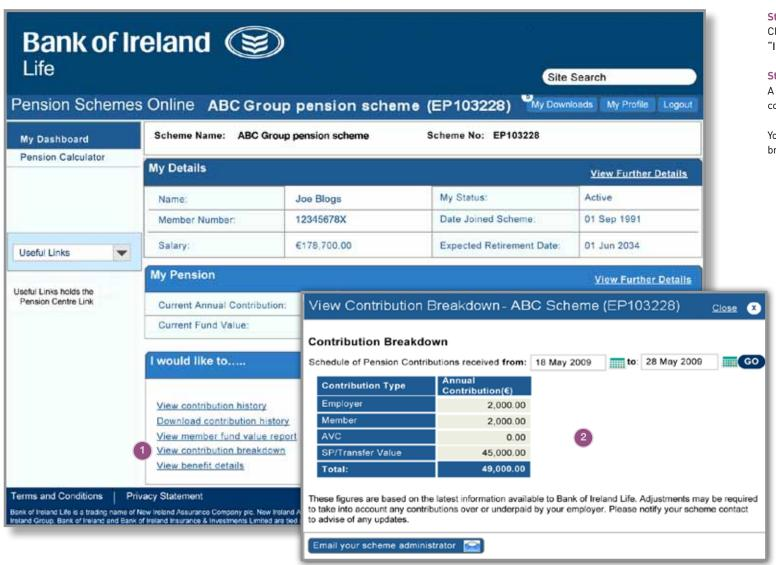


Click on the View member fund value report in the "I would like to ...." Section.

#### Step 2:

A report of the funds you are invested in is available. This report can be printed if required.

## What is my contribution breakdown?



#### Step 1:

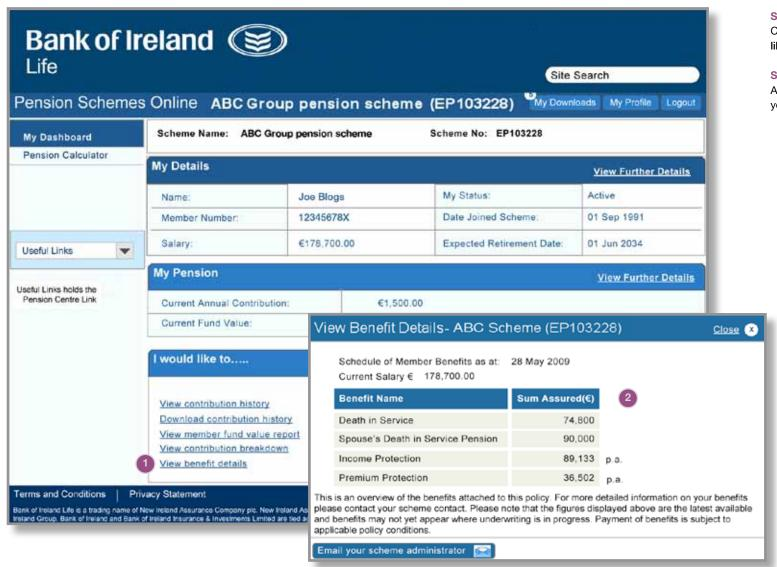
Click on the View contribution breakdown in the "I would like to ...." Section.

#### Step 2:

A lightbox will open giving details of the contributions received by contribution type.

You can change the date range here to view the breakdown of contribution for different dates.

## How do I view my benefit details?

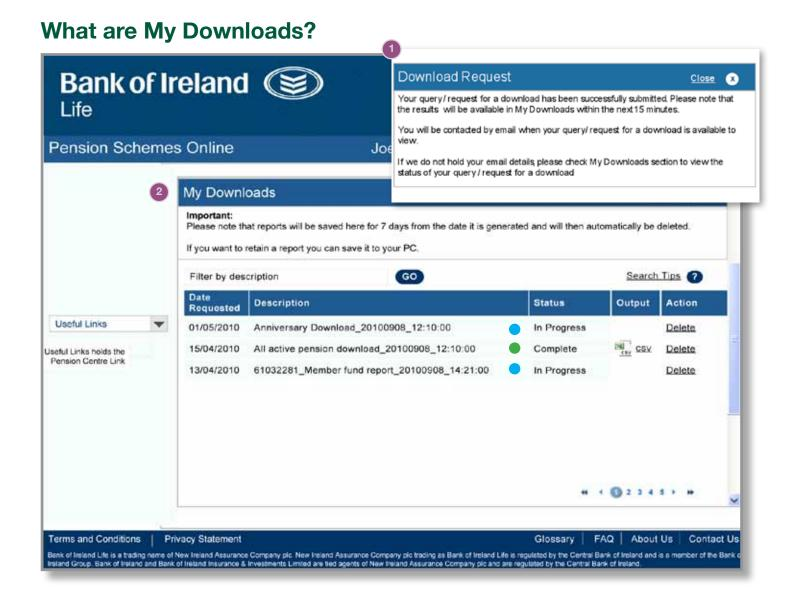


### Step 1:

Click on the View Benefit Details in the "I would like to ...." Section.

#### Step 2:

A lightbox will open giving details of the benefits on your policy.



#### Step 1:

You can download your Contribution History as previously outlined.

#### Step 2:

To access the download you can click on **My Downloads** in the top menu bar.

The status will show either, In Progress or Complete. You can then open the report and save it to an external location if necessary. Once you have finished with the report you can then delete it from My Downloads.

Downloads will be held for 7 days and will then will be automatically and permanently deleted.

Bank of Ireland Life is a trading name of New Ireland Assurance Company plc. New Ireland Assurance Company plc trading as Bank of Ireland Life is regulated by the Central Bank of Ireland. A member of Bank of Ireland Group.

Terms & conditions apply. The information contained in this leaflet is based on our understanding of current legislation and Revenue practice as at March 2012. While great care has been taken in its preparation, this leaflet is of a general nature and should not be relied on in relation to a specific issue without taking financial, insurance or other professional advice. The content of this leaflet is for information purposes only and does not constitute an offer or recommendation to buy or sell any investment or to subscribe to any investment management or advisory service.

If any conflict arises between this leaflet and the Policy Conditions, the Policy Conditions will apply.